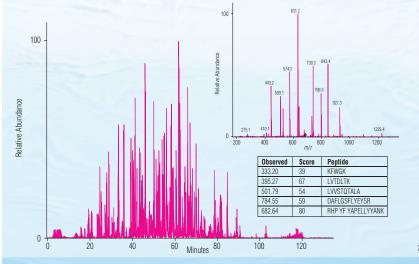
# Acclaim PepMap and Acclaim PepMap RSLC Columns

for High-Resolution Peptide Mapping

Thermo Scientific<sup>™</sup> Acclaim<sup>™</sup> PepMap<sup>™</sup> and Acclaim PepMap RSLC columns are specially designed for highresolution analyses of tryptic, natural, and synthetic peptides. The Acclaim PepMap columns are often applied for LC-MS/MS peptide mapping for protein identification, biomarker discovery, and systems biology. Due to their high loading capacity, the Acclaim PepMap columns are exceptionally suitable for the analysis of low abundant peptides in complex proteomics samples.

**Column Features** 

- High resolution in protein identification, biomarker discovery, and systems biology
- Highest sensitivity in LC/MS due to unique loadability
- Designed for TFA-free LC-MS, minimizing ion-suppression effects
- Ideally suited for coupling to ESI/MS and MALDI-MS
- · Highest column-to-column reproducibility
- Easy-to-use, cutting-edge miniaturized HPLC
- Thermo Scientific<sup>™</sup> nanoViper<sup>™</sup> fingertight connection system for easy column installation



#### **High-Resolution Peptide Mapping**

Acclaim PepMap LC columns are uniquely suited for the analysis of complex peptide samples, and are available in different column diameters and lengths. As sample amounts continue to become smaller, the reduction of column diameters is the answer to obtain the highest detection sensitivity. The 75 µm i.d. nano LC columns, (available in 5, 15, 25, and 50 cm formats) deliver fast high-resolution LC-MS separations. Due to unique bonding chemistry, the Acclaim PepMap columns exhibit an exceptionally high loading capacity. This is a very important asset when analyzing low abundant peptides in complex proteomics samples.



IENTIFIC

Acclaim PepMap RSLC Columns for Ultrahigh Resolution Separations

The Acclaim PepMap stationary phase has become the standard for peptide separations in proteomics and can be used with all modern nano LC systems available in the market. Building on this success, the Acclaim PepMap RSLC stationary phase has been developed for ultra-high resolution peptide separations. The 2 µm particles of this stationary phase yield smaller peak widths.

A high pressure nano LC system, such as the Thermo Scientific<sup>™</sup> Dionex<sup>™</sup> UltiMate<sup>™</sup> 3000 RSLCnano system with an 800 bar pressure rating, allows full utilization of the potential of the Acclaim PepMap RSLC columns. An example of this excellent performance is demonstrated in Figure 1 with the ultra-high resolution LC-MS separation of a complex *E. coli* tryptic digest sample.

| Nomenclature | Column i.d. | Typical Flow Rate |
|--------------|-------------|-------------------|
| Micro LC     | 1 mm        | 40 µL/min         |
| Capillary LC | 300 µm      | 4 µL/min          |
| Nano LC      | 75 µm       | 300 nL/min        |

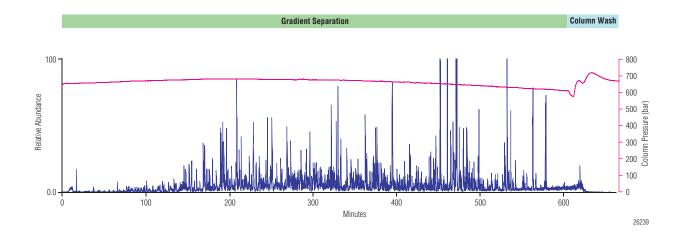


Figure 1: Ultrahigh resolution separation of an *E. coli* cell lysate tryptic digest sample on a 75 µm i.d. × 50 cm Acclaim PepMap RSLC, 2 µm C18 column. A peak capacity of 750 was obtained using a flow rate of 270 nL/min and detection with ion-trap MS

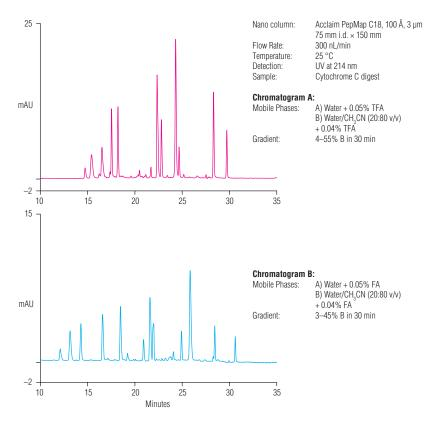


Figure 2: Comparison of the separation of cytochrome c with TFA (Chromatogram A) and FA (Chromatogram B) as ion-pairing agent in the mobile phase, respectively

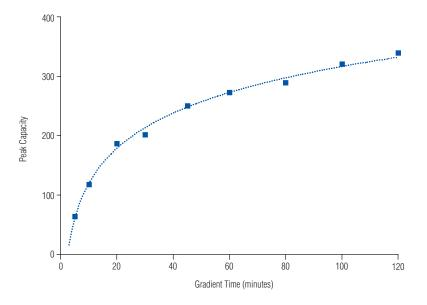


Figure 3: Effect of gradient time on peak capacity obtained on a 75  $\mu m$  i.d.  $\times$  15 cm Acclaim PepMap nano LC column at a flow rate of 300 nL/min and a column temperature of 60 °C

## Minimizing Ion-Suppression Effects with TFA-Free LC-MS

Acclaim PepMap is a silica-based C18 stationary phase with virtually zero silanophilic activity, resulting in the superior separation of peptides with minimal band broadening.

Consequently, the need for trifluoroacetic acid (TFA) in peptide mapping is no longer required, allowing the use of solvent additives, such as formic acid (FA), with substantially lower signal suppression and consequently higher sensitivity with mass spectrometric detection.

#### Acclaim PepMap Trap Columns for Desalting and Preconcentration

Trap columns are typically applied for the desalting of peptides before LC separation with MS detection, thus allowing fast sample preconcentration and clean-up of large volume injections.

The columns are tailored to work with the UltiMate 3000 Proteomics MDLC system and provide the highest efficiencies for one-dimensional peptide mapping experiments and 2D-LC analyses. Trap columns are available in two formats:

- Stainless steel cartridges to provide maximum robustness.
- Fused silica to provide the highest chromatographic performance.

## Varying Column Lengths for Fast, High Efficiency nano LC Peptide Separations

The Acclaim PepMap nano LC column lengths target fast or high resolution peptide separation. The peak capacity and consequently the resolution between the peptide fragments depends strongly on the LC conditions applied, such as gradient time. The effect of gradient time on peak capacity for a 15 cm column is shown in Figure 3. Within 2 h, a peak capacity of 340 can be reached. The 75  $\mu$ m i.d.  $\times$  5 cm Acclaim PepMap nano LC column targets fast peptide separations for relatively simple peptide mixtures. The 15 cm column is the best compromise between resolution, analysis time, and sensitivity for LC-MS peptide mapping. For more demanding peptide separations, the 75  $\mu m$  i.d.  $\times$  25 cm nano LC column is a good option. The 75 µm i.d. × 50 cm Acclaim PepMap nano LC columns are tailored for high-resolution peptide separations. The performance of the 50 cm long Acclaim PepMap nano LC column for separation of a 6-protein digest with excellent resolution between the different peptides is demonstrated in Figure 4.

#### Column Technology for Two-Dimensional LC Separations

For very complex proteomics samples, two-dimensional LC is recommended. The UltiMate 3000 RSLCnano system is designed for desalting and gradient separations of peptides/proteins and for off-line and on-line 2D-LC separations.

The set-up for off-line 2D-LC is easy to install, and kits containing all the connection tubing and columns are available and tuned for peptide separations. An off-line separation performed on a 1 mm i.d. first-dimension SCX column and a second-dimension 75  $\mu$ m i.d. Acclaim PepMap nano LC column is shown in Figure 5.

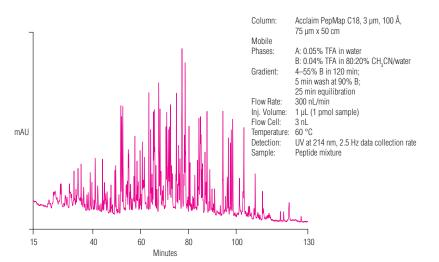


Figure 4: Example of a high peak-capacity separation of a complex peptide mixture obtained on a 50 cm long Acclaim PepMap nano LC column

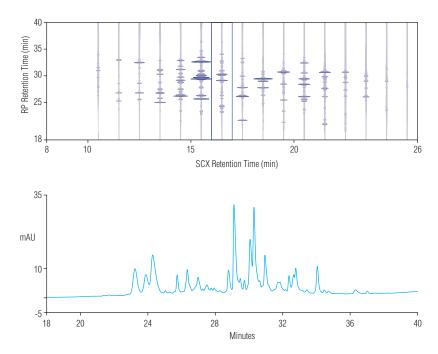


Figure 5: Off-line SCX × RP separation example of a complex peptide mixture, using a 15 cm Acclaim PepMap column in the second dimension. The top diagram plots SCX fractions against the RP responses. The bottom chromatogram shows a representative SCX fraction separated using the RP column

## nanoViper Fittings for Easy Column Installation and Exchange

All Acclaim PepMap RSLC columns and several Acclaim PepMap columns (see ordering information) are preassembled with nanoViper column inlet fittings for easy column installation. The nanoViper system is a fingertight fitting system that provides virtually zero-dead-volume connections. The nanoViper fitting is capable of withstanding pressures up to a 1000 bar and is compatible with third party valves and unions.

Key advantages of nanoViper fittings:

- Ease-of-use, no sleeve for small capillaries
- Tool-free assembly
- No column damage due to overtightening
- No experimental failure due to bad connections

Figure 6 shows a photo of the nanoViper column inlet fitting.

| Acclaim PepMap and PepMap RSLC C18 Specifications |                               |   |  |  |
|---|-------------------------------|---|--|--|
| Typical Applications                              | Peptide Analyses              |   |  |  |
| Base Material                                     | Spherical silica, 100 Å pores |   |  |  |
| Chemistry   | C18, endcapped                |   |  |  |
| Column Dimensions                                 | 75 μm i.d. × 15 cm, 3 μm      | 75 $\mu m$ i.d. $\times$ 15 cm, 2 $\mu m$ |  |  |
| Recommended Flow Rate                             | 200–500 nL/min                |   |  |  |
| Recommended Temperature                           | 25-60 °C                      |   |  |  |
| Maximum Pressure                                  | 500 bar                       | 800 bar                                   |  |  |
| Recommended Sample Quantity <sup>1</sup>          | 2 µg                          |   |  |  |
| Maximum Sample Capacity <sup>2</sup>              | 10 pmol                       |   |  |  |
| pH Stability                                      | 2–8                           |   |  |  |
| Solvent Compatibility                             | All common RP solvents        |   |  |  |

 $^1 The recommended sample quantity of the Acclaim PepMap100 75 <math display="inline">\mu m$  i.d. columns is given in weight amount of a protein digest of bovine serum albumin.

<sup>2</sup>The maximum sample capacity is measured for tryptic peptides from cytochrome c digest tolerating a maximum 10% increase in peak width.



Figure 6: Photo of a nanoViper fitting

#### **Ordering Information**

| Acclaim PepMap Columns   | Part Number |
|--|-------------|
| Acclaim PepMap100 C18, 3 $\mu$ m, 100 Å, 75 $\mu$ m i.d. $	imes$ 5 cm, nanoViper               | 164567      |
| Acclaim PepMap100 C18, 3 μm, 100 Å, 75 μm i.d. × 15 cm   | 160321      |
| Acclaim PepMap100 C18, 3 $\mu\text{m},$ 100 Å, 75 $\mu\text{m}$ i.d. $\times$ 15 cm, nanoViper | 164568      |
| Acclaim PepMap100 C18, 3 μm, 100 Å, 75 μm i.d. × 25 cm   | 164261      |
| Acclaim PepMap100 C18, 3 $\mu\text{m},$ 100 Å, 75 $\mu\text{m}$ i.d. $\times$ 25 cm, nanoViper | 164569      |
| Acclaim PepMap100 C18, 3 $\mu\text{m},$ 100 Å, 75 $\mu\text{m}$ i.d. $\times$ 50 cm, nanoViper | 164570      |
| Acclaim PepMap100 C18, 3 μm, 100 Å, 300 μm i.d. × 15 cm, nanoViper                             | 164571      |
| Acclaim PepMap100 C18, 3 µm, 100 Å, 1 mm i.d. × 15 cm, nanoViper                               | 164572      |

| Acclaim PepMap RSLC Columns  | Part Number |
|--|-------------|
| Acclaim PepMap RSLC C18, 2 $\mu\text{m},100$ Å, 50 $\mu\text{m}$ i.d. $\times$ 5 cm, nanoViper   | 164561      |
| Acclaim PepMap RSLC C18, 2 $\mu\text{m},$ 100 Å, 50 $\mu\text{m}$ i.d. $\times$ 15 cm, nanoViper | 164562      |
| Acclaim PepMap RSLC C18, 2 $\mu\text{m},$ 100 Å, 75 $\mu\text{m}$ i.d. $\times$ 5 cm, nanoViper  | 164563      |
| Acclaim PepMap RSLC C18, 2 $\mu\text{m},100$ Å, 75 $\mu\text{m}$ i.d. $\times$ 15 cm, nanoViper  | 164534      |
| Acclaim PepMap RSLC C18, 2 $\mu\text{m},$ 100 Å, 75 $\mu\text{m}$ i.d. $\times$ 25 cm, nanoViper | 164536      |
| Acclaim PepMap RSLC C18, 2 $\mu\text{m},100$ Å, 75 $\mu\text{m}$ i.d. $\times$ 50 cm, nanoViper  | 164540      |
| Acclaim PepMap RSLC C18, 2 $\mu\text{m},100$ Å, 300 $\mu\text{m}$ i.d. $\times$ 5 cm, nanoViper  | 164560      |
| Acclaim PepMap RSLC C18, 2 μm, 100 Å, 300 μm i.d. × 15 cm, nanoViper                             | 164537      |

### **Ordering Information (continued)**

| Trap Columns   | Part Number |
|--|-------------|
| Acclaim PepMap100 C18, 5 $\mu\text{m},$ 100 Å, 300 $\mu\text{m}$ i.d. $\times$ 1 mm (set of 5 for nano LC) | 160428      |
| Acclaim PepMap100 C18, 5 $\mu\text{m},$ 100 Å, 300 $\mu\text{m}$ i.d. $\times$ 5 mm (set of 5 for nano LC) | 160454      |
| Acclaim PepMap100 C18, 5 $\mu\text{m},$ 100 Å, 1 mm i.d. $\times$ 5 mm (set of 5)                          | 160434      |
| Acclaim PepMap100 C18, 5 $\mu\text{m},$ 100 Å, 1 mm i.d. $\times$ 15 mm (set of 5)                         | 160438      |

| Trap Column Holders  | Part Number |
|--|-------------|
| $30 \ \mu m \ ID \ x \ 10 \ cm^{1/_{32}}$ " connection tubing with nanoViper fittings, (set of 2)      | 164648      |
| $\mu\text{-}Precolumn$ holder, 5 mm, with 30 $\mu\text{m}$ i.d. connecting tubing, nanoViper fittings  | 164649      |
| $\mu\text{-}Precolumn$ holder, 15 mm, with 75 $\mu\text{m}$ i.d. connecting tubing, nanoViper fittings | 164650      |

| Nano Trap Columns  |        |
|--|--------|
| Nano Trap Column, 100 $\mu$ m i.d. $\times$ 1 cm, packed with Acclaim PepMap100 C18, 5 $\mu$ m, 100 Å, (set of 2)            | 164197 |
| Nano Trap Column, 100 $\mu$ m i.d. $\times$ 2 cm, packed with Acclaim PepMap100 C18, 5 $\mu$ m, 100 Å, (set of 2)            | 164199 |
| Nano Trap Column, 100 $\mu$ m i.d. $\times$ 2 cm, packed with Acclaim PepMap100 C18, 5 $\mu$ m, 100 Å, (set of 2), nanoViper | 164564 |
| Nano Trap Column, 200 $\mu$ m i.d. $\times$ 1 cm, packed with Acclaim PepMap100 C18, 5 $\mu$ m, 100 Å, (set of 2)            | 164212 |
| Nano Trap Column, 200 $\mu$ m i.d. $\times$ 2 cm, packed with Acclaim PepMap100 C18, 5 $\mu$ m, 100 Å, (set of 2)            | 164213 |
| Nano Trap Column, 75 µm i.d. × 2 cm, packed with Acclaim PepMap100 C18, 3 µm, 100 Å, (set of 2), nanoViper                   | 164535 |

For more information, please visit our website at thermoscientific.com/biolc

© 2013 Thermo Fisher Scientific Inc. All rights reserved. ISO is a trademark of the International Standards Organization. All other trademarks are the property of Thermo Fisher Scientific and its subsidiaries. Specifications, terms and pricing are subject to change. Not all products are available in all countries. Please consult your local sales representative for details.

USA and Canada +1 800 332 3331 France +33 (0)1 60 92 48 34 Germany +49 (0) 2423 9431 20 or 21 United Kingdom +44 (0)1928 534110 Japan +81 3 5826 1615  $\begin{array}{l} \textbf{China} + 86\ 21\ 6865\ 4588\ +86\ 10\ 84193588\\ +86\ 20\ 831\ 45199\ & 800\ 810\ 5118\\ \textbf{India}\ +91\ 22\ 6742\ 9494\ +91\ 27\ 1766\ 2352\\ \textbf{Australia}\ 1\ 300\ 735\ 292\ (free\ call\ domestic)\\ \textbf{New\ Zealand}\ 0800\ 933\ 966\ (free\ call\ domestic)\\ \textbf{All\ Other\ Enquiries\ }\ +44\ (0)\ 1928\ 534\ 050\\ \end{array}$ 



**Technical Support** North America +1 800 332 3331 **Outside North America** +44 (0) 1928 534 440

